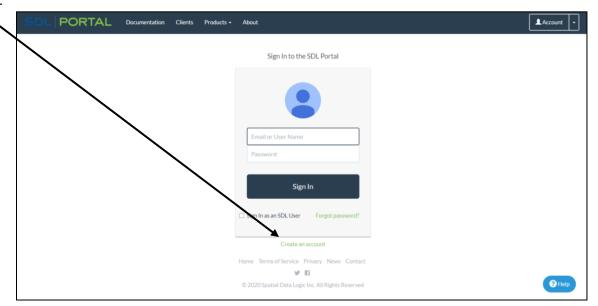


TOWNSHIP OF LONG HILL HOW TO APPLY FOR PARKING PERMIT ONLINE

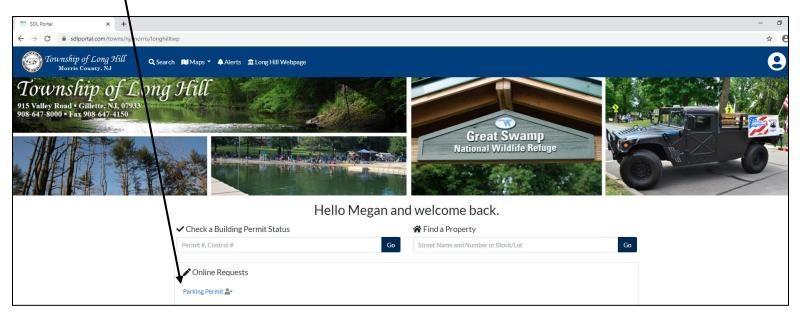
1. Visit www.longhillnj.org. Click on "Click to Purchase Parking Permit on homepage of the website.



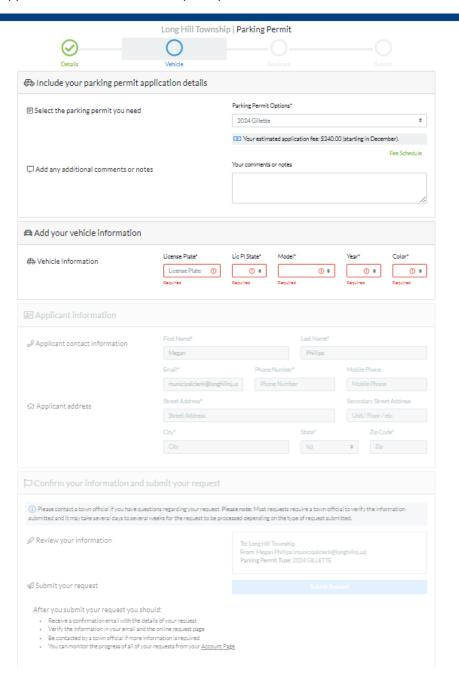
2. Next Create an Account.



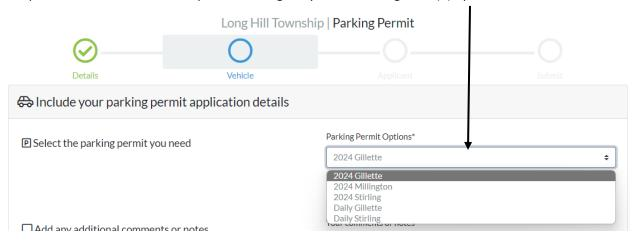
3. Once your account is set up you can apply for a parking permit. Below you will see a picture of the homepage with ONLINE REQUEST – PARKING PERMIT. Click PARKING PERMIT.



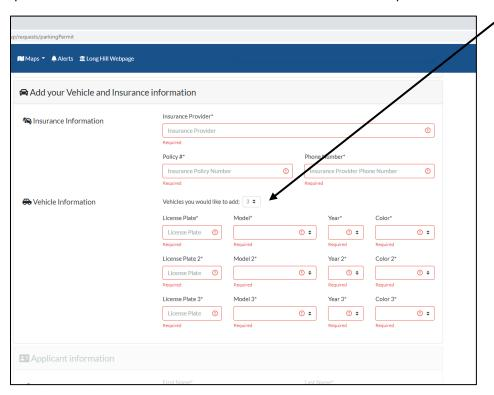
4. Below is the Parking Permit application. Please fill out completely.



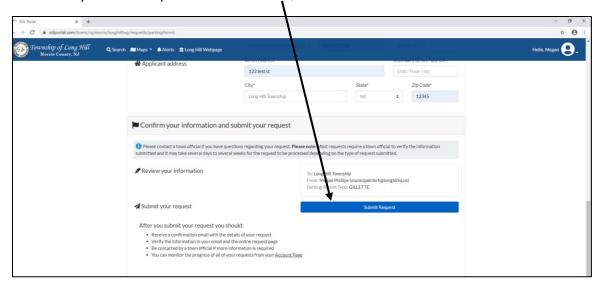
a. Click the drop down menu to select the specific Parking Lot you are looking for – (3) options – GILLETTE, STIRLING, and MILLINGTON.



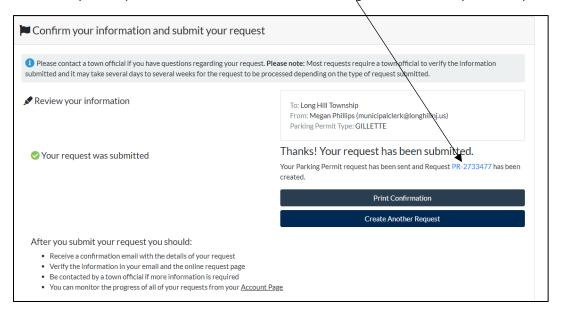
b. Next you will be prompted for vehicle insurance and vehicle information. Click the drop-down menu to add up to 3 vehicles.



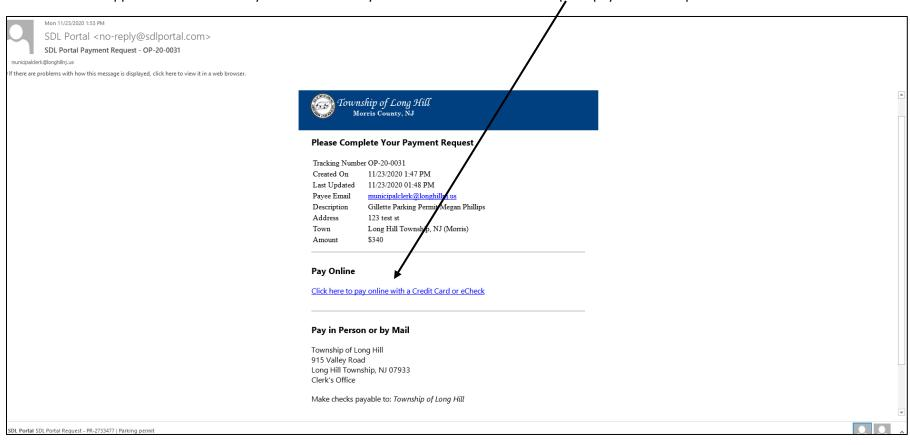
5. Scroll down to the bottom and you will the option to "SUBMIT REQUEST"

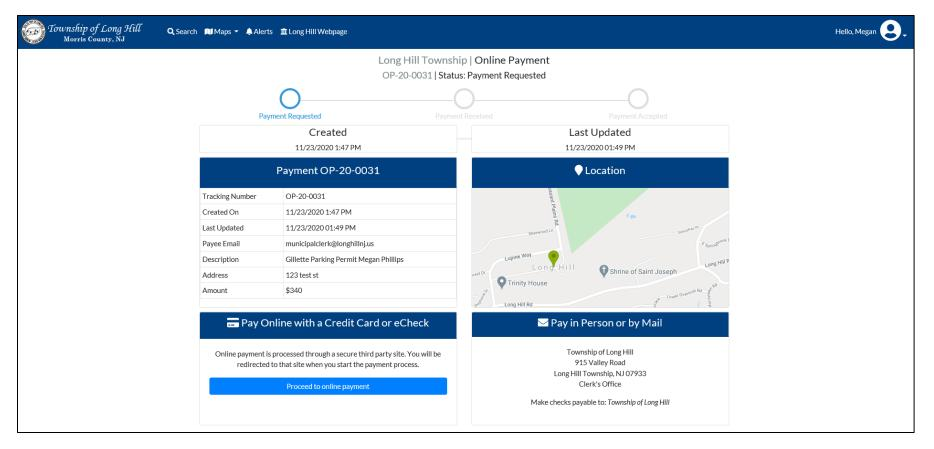


6. You will receive confirmation that your request has been submitted and a tracking number in case you have questions on status.

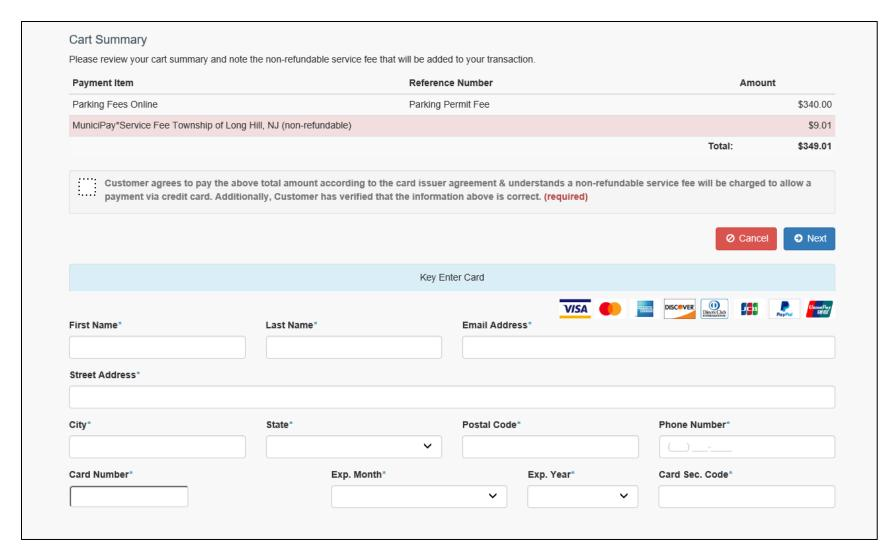


7. Once the application is reviewed by the Clerk's office you will receive an email to complete payment. Example of email below.





8. You have the option to complete the payment via credit card and online which will look like the screen below. (Please be advised there is a convenience fee.) If you do not want to pay online, please submit payment in the Town Hall drop box or mail 915 Valley Road, Gillette, NJ 07933.



9. Once completed the parking permit will be mailed out.

^{***}Please remember parking permits are on a first come - first served basis. Tracking will be based on the application to come in first. Payment must be received by Friday, December 8, 2023 or you lose your spot and will need to contact the Clerk's office for availability.